ALICE IN OCEANA COUNTY

2017 Point-in-Time Data

Population: 26,317 • Number of Households: 10,176
Median Household Income: \$44,382 (state average: \$54,909)
Unemployment Rate: 7.7% (state average: 5.9%)
ALICE Households: 32% (state average: 29%) • Households in Poverty: 15% (state average: 14%)

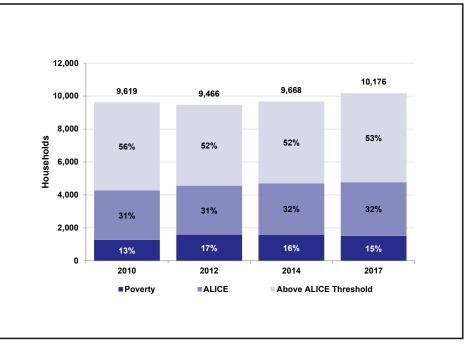
How has the number of ALICE households changed over time?

ALICE is an acronym for Asset Limited, Income Constrained, Employed – households that earn more than the Federal Poverty Level, but less than the basic cost of living for the county (the ALICE Threshold). Combined, the number of ALICE and poverty-level households equals the total population struggling to afford basic needs. The number of households below the ALICE Threshold changes over time; households move in and out of poverty and ALICE status as their circumstances improve or worsen. The recovery, which started in 2010, has been uneven across the state. Conditions have improved for some families, but with rising costs, many still find themselves struggling.

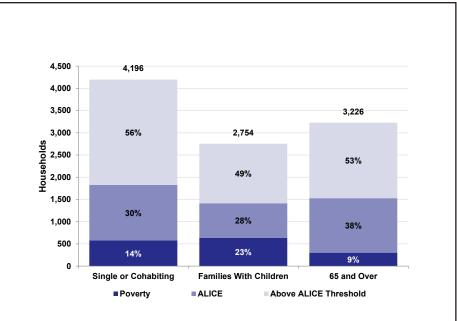
What types of households are struggling?

The way Americans live is changing. There are more different family and living combinations than ever before, including more adults living alone, with roommates, or with their parents. Families with children are changing: There are more non-married cohabiting parents, same-sex parents, and blended families with remarried parents. The number of senior households is also increasing. Yet all types of households continue to struggle: ALICE and povertylevel households exist across all of these living arrangements.

Households by Income, 2010 to 2017



Household Types by Income, 2017



Why do so many households struggle?

The cost of living continues to increase...

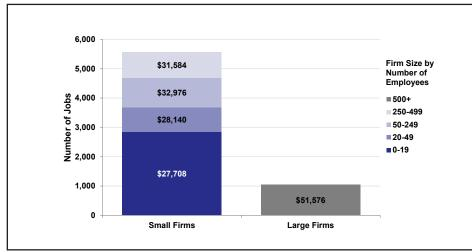
The Household Survival Budget reflects the bare minimum that a household needs to live and work today. It does not include savings for emergencies or future goals like college. In 2017, costs were well above the Federal Poverty Level of \$12,060 for a single adult and \$24,600 for a family of four. Family costs increased by 26 percent statewide from 2010 to 2017, compared to 12 percent inflation nationally.

Household Survival Budget, Oceana County			
	SINGLE ADULT	2 ADULTS, 1 INFANT, 1 preschooler	
Monthly Costs			
Housing	\$483	\$683	
Child Care	\$-	\$859	
Food	\$199	\$604	
Transportation	\$340	\$679	
Health Care	\$236	\$888	
Technology	\$55	\$75	
Miscellaneous	\$155	\$418	
Taxes	\$235	\$397	
Monthly Total	\$1,703	\$4,603	
ANNUAL TOTAL	\$20,436	\$55,236	
Hourly Wage	\$10.22	\$27.62	

...and wages lag behind

Employment and wages vary by location; firms generally pay higher wages in areas with a higher cost of living, although those wages still do not always cover basic needs. Employment and wages also vary by firm size: Large firms tend to offer higher wages and more job stability; smaller businesses can account for more jobs overall, especially in rural areas, but may pay less and offer less stability. Medium-size firms pay more but typically employ the fewest workers.

Private-Sector Employment by Firm Size With Average Annual Wages, 2017



Sources: 2017 Point-in-Time Data: American Community Survey, 2017. ALICE Demographics: American Community Survey and the ALICE Threshold, 2017. Wages: BLS, 2017. Budget: BLS, 2017; Consumer Reports, 2017; HUD, 2017; IRS, 2016, 2017; Michigan Department of Education Office of Great Start, 2018; Tax Foundation 2017, 2018; USDA, 2017.

Oceana County, 2017

Town	Total HH	% ALICE & Poverty	
Benona Township	652	43%	
Claybanks Township	372	35%	
Colfax Township	204	51%	
Crystal Township	273	58%	
Elbridge Township	319	49%	
Ferry Township	466	47%	
Golden Township	693	46%	
Grant Township	1,043	41%	
Greenwood Township	434	40%	
Hart City	803	61%	
Hart Township	690	46%	
Leavitt Township	307	59%	
Newfield Township	902	47%	
Otto Township	342	46%	
Pentwater Township	761	38%	
Shelby Township	1,480	52%	
Weare Township	435	38%	

Note: Municipal-level data on this page is for County Subdivisions. Municipal-level data relies on 5-year

averages and is not available for the smallest towns.

Since there are missing geographies, totals will not

match county-level numbers.